SERVICE ONE ACCESS, INC.



This amazing compact lift reaches heights of 56 feet, fits through a 32 inch door, and weighs just 5,071 lbs

800-298-7990 www.ServiceOneAccess.com

narrow • low floor pressure • articulating

a and and



"Crawler" Drive Navigates Rough Terrain



Fits Through 32 inch Door

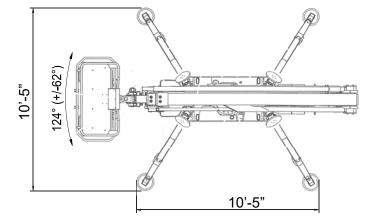


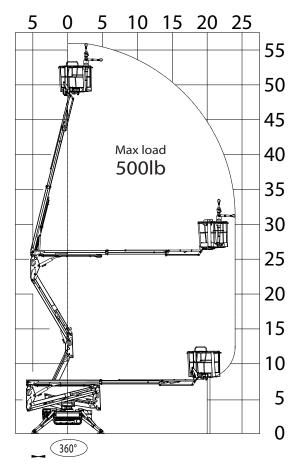
RENTALS • SALES • SERVICE

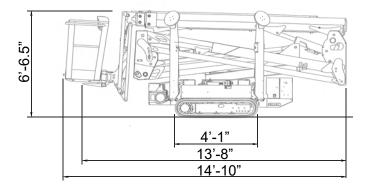
HOW WE MEASURE UP

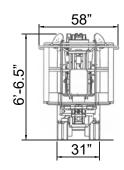
X500 TRACK MOUNTED BOOM

Platform Height	49'
Working Height	56'
Horizontal Reach	23'
Swing: Non-continuous	360°
Platform Capacity	500 lb
Platform Size	58" x 30"
Width (Transport Mode)	31"
Height (Transport Mode)	6' 6.5"
Length (Transport Mode)	14' 10"
Length (Basket Removed)	13' 8"
Outrigger Footprint	10' 5" x 10' 5"
Weight (with Standard Equipment)	5,071 lb
Track Bearing Pressure	9.72 psi
Outrigger Bearing Pressure	35.53 psi









All measurements are intended as a guide and optional equipment/upgrades may alter measurements. We reserve the right to change prices and specifications without prior notice.

Custom Aerial Booms and Atrium Lifts available up to 180 foot reach. Access solutions and consulting services available worldwide. NATIONWIDE Rentals • Sales • Service SERVICE ONE ACCESS, INC. 2850 W. Fulton • Chicago, Illinois 60612 773.533.5100 Fax: 773.533.3088 www.ServiceOneAccess.com

800.298.7990

Call us for more information or to arrange for an ON-SITE EVALUATION.